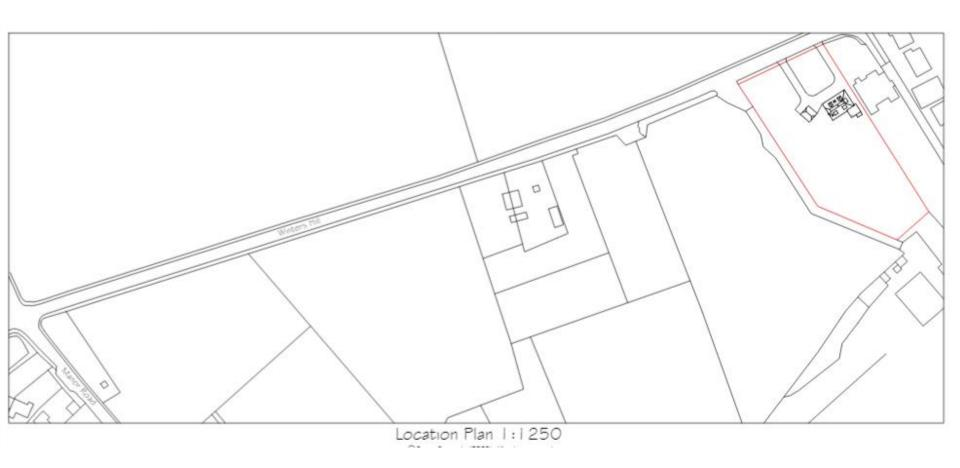
### 23/01042/FUL

# CHANGE OF USE OF USE OF PART OF EXISTING DWELLING TO A DAY CARE NURSERY FOR CHILDREN (USE CLASS E(F))

TRULLINGHAM FARM,
WINTERSHILL,
DURLEY
SO32 2AH



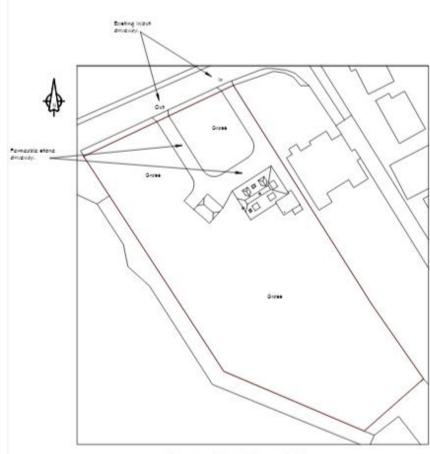
### **LOCATION PLAN**



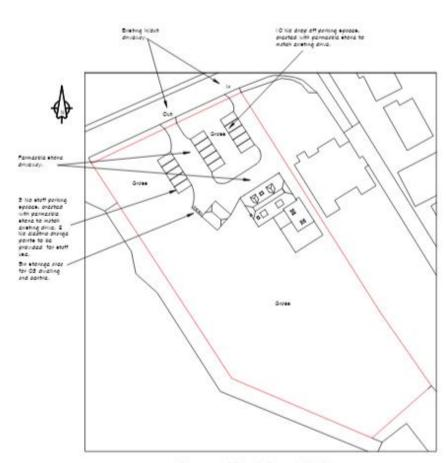
# **AERIAL PHOTOGRAPH**



# LAYOUT – EXISTING AND PROPOSED



Existing Block Flan 1:500



Proposed Block Flan 1:500

#### **EXISTING GROUND FLOOR**

#### PROPOSED GROUND FLOOR

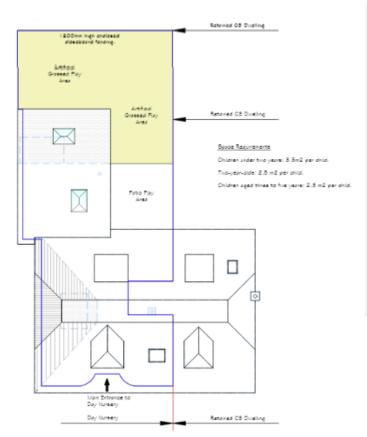


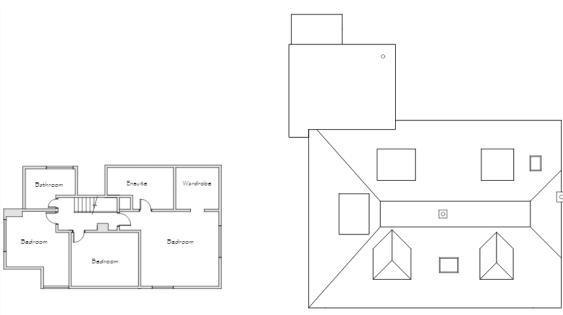
Reteined C3 Diveling 200mm high enclosed desclosed fencing. Amhoul Solo play area Grassed Flay Retended C3 Diveling Grossed Flay Covered Floy Sproe Requirements Children under two years: 3.5m2 per child. Two-year-olde: 2.8 w2 per ohld. Children aged three to five years: 2.3 m2 per o Patro Play Learning and Play Environment Lounge Deckled !!! Protect Main Entrange to House. Seneony and Kitcher/Stuff Quan Play Krohen I G. D.Beam

Existing Ground Floor Plan

# PROPOSED ROOF PLAN

# EXISTING FIRST FLOOR AND ROOF PLAN (FIRST FLOOR UNCHANGED)





#### FRONT AND REAR ELEVATION EXISTING



#### FRONT AND REAR ELEVATION PROPOSED



Proposed Front Elevation

Proposed Rear Elevation

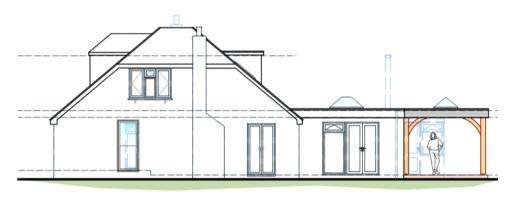
#### SIDE ELEVATIONS EXISTING





Existing Side Elevation

#### SIDE ELEVATIONS PROPOSED





Proposed Side Elevation

Proposed Side Elevation

## **VIEW FROM SITE ACCESS**



### **VIEW TOWARDS WEST ELEVATION**



### **VIEW TOWARDS REAR GARDEN**



# VIEW TOWARDS REAR ELEVATION AND BOUNDARY WITH NEIGHBOURING PROPERTY

